

Mississippi State Department of Health Checklist for Syndromic Surveillance (SS) Data Reporting Onboarding

Introduction

This onboarding checklist is intended for those interested in Syndromic Surveillance (SS) Data Reporting, including those interested in obtaining Centers for Medicaid and Medicare (CMS) "Meaningful Use" funding.

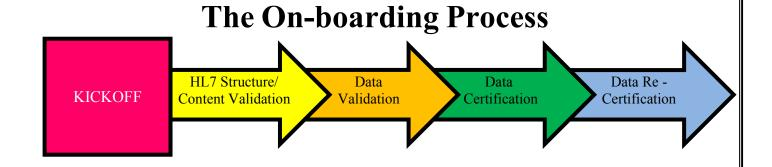
Purpose

The purpose of this checklist is to provide the reader with the information necessary for successful syndromic surveillance data reporting to the Mississippi State Department of Health (MSDH). The onboarding checklist is for eligible and critical access hospitals and their vendors.

Pre-Registration with MSDH

Before registering with MSDH, the items listed below are required to begin the on-boarding process.

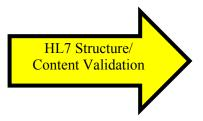
Trading Partner Activity	Complete	Date
Register Meaningful Use Stage 2 Registration of Intent		
Register with MS-HIN		
Create a Direct Email Account		
Review the Mississippi SS Implementation Guide		
Refer to PHIN Messaging Guide for Syndromic Surveillance: Emergency		
Department, Urgent Care, Inpatient and Ambulatory Care Setting, Release 2.0		
(April 2015) for SS message's structure and data elements		
Map Local Patient Identifiers to PHIN-VAD Codes		





Phase 1: Kickoff

Trading Partner Activity	Complete	Date	MSDH Response
Participate in the phone call			Participate in the call and give feedback on
with MSDH, MS-HIN, and			Pre-Registration Activities
Software Vendor			
Complete all outstanding Pre-			Acknowledge Completed Activities
Registration Activities			-

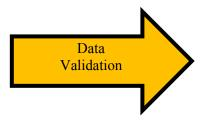


Phase 2: HL7 Structure and Content Validation

Trading Partner Activity	Complete	Date	MSDH Response
Create ADT messages for SS			Review HL7 message
and send through Direct to			structure and provide
msdh.ss.onboard@msdh.mshindirect.org			feedback to Trading Partner
 The TP will need to send a minimum of 			
two SS per ADT A01, A03, A04, and A08			
type performed at the facility			

2 October2015

Fix HL7 message structure from MSDH and send		Confirm HL7 message
additional HL7 messages for review through Direct		structure is corrected



Phase 3: Data Validation

Trading Partner Activity	Complet	Date	MSDH Response
Send SS test messages with real			Validate the Quality of Content and provide
patient data for syndromic			feedback
surveillance data through Direct			
Fix the Quality of Content errors			Confirm Quality of Content is correct
(as applicable)			-
Complete facility template for			Send the template to BioSense for
BioSense			documentation



Phase 4: Data certification

Trading Partner Activity	Complete	Date	MSDH Response
Send LIVE messages for SS through the production feed			Validate the feed's data flow and activate feed to BioSense's staging environment
Fix Message Quality and Quantity errors (as applicable)			Confirm errors have been corrected

3 October2015



Phase 5: Data Re-certification

Trading Partner Activity	Complete	Date	MSDH Response
If a major upgrade is			Validate the Quality of Content and provide
conducted to a facility's			feedback
EHR/EMR, send SS messages			
for re-certification through			
Direct			
Fix Message Quality and			Confirm errors have been corrected
Quantity errors (as applicable)			

Useful Links

- 1. MSDH SS Implementation Guide
- 2. <u>MS-HIN</u>
- 3. Direct
- 4. Meaningful Use Stage 2 Registration of Intent
- 5. PHIN-VADS
- 6. Meaningful Use Stage 2 SS Homepage

Checklist Summary

Pre-Registration Activities	Complete	Date
Register Stage 2 of Meaningful Use through SurveyMonkey		
Register with MS-HIN		
Create a Direct Email Account		
Download the Mississippi SS Implementation Guide		
Refer to PHIN Messaging Guide for Syndromic Surveillance: Emergency Department,		
Urgent Care, Inpatient and Ambulatory Care Setting, Release 2.0 (April 2015) for SS		
message's structure and data elements		
Map Local Patient Identifiers to PHIN-VAD Codes		
Kickoff Activities	Complete	Date
Participate in the phone call with MSDH, MS-HIN, and Software Vendor.		
Complete all outstanding Pre-Registration Activities		
HL7 Structure and Content Validation Activities	Complete	Date
Create ADT messages for SS and send through Direct to		
msdh.ss.onboard@msdh.mshindirect.org		
Fix HL7 message structure from MSDH and send additional HL7 messages		
for review through Direct		
Data Validation Activities	Complete	Date
Send SS data messages with real patient data through Direct		
Fix the Quality of Content errors (as applicable)		
Complete facility template for BioSense		
Data Certification Activities	Complete	Date
Send LIVE messages for SS through the production feed		
Fix the Quality of Content errors (as applicable)		
Data Re-Certification Activities	Complete	Date
If a major upgrade is conducted to a facility's EHR/EMR, send SS messages for		
re-certification through Direct		
Fix Message Quality and Quantity errors (as applicable)		

5 October2015